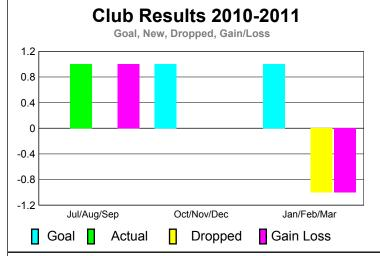
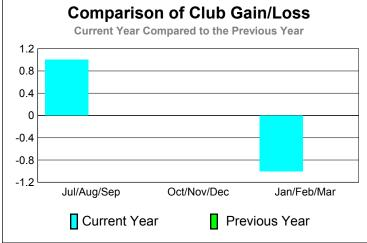
2010-2011 GMT Reports for District (or Undistricted) District 336 D



		<u>Club</u> 201		<u>Clubs</u> 2009-2010	
Month	New Club <u>Goal</u>	Actual New <u>Clubs</u>	Actual Dropped <u>Clubs</u>	Gain/ Loss of <u>Clubs</u>	Gain/ Loss of <u>Clubs</u>
Jul/Aug/Sep	0	1	0	1	0
Oct/Nov/Dec	1	0	0	0	0
Jan/Feb/Mar	1	0	-1	-1	0
Totals	2	1	-1	0	0





YTD Status Quo Clubs 2010-2011

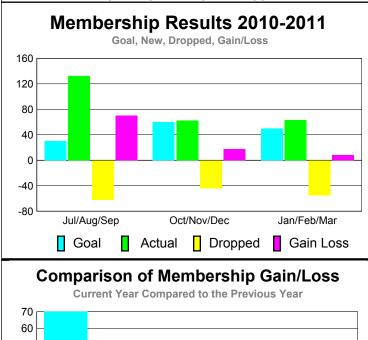
Status Quo Clubs Compared to Status Quo Members

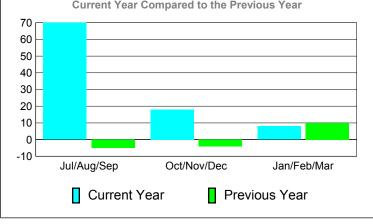
6
4
2
0
-2
-4
-6

Jul/Aug/Sep Oct/Nov/Dec Jan/Feb/Mar

Status Quo Clubs Total Status Quo Members

<u> MEMBERSHIP</u>								
	<u>N</u>	<u> Aember</u>	<u>Membership</u>					
		201	2009-2010					
Month	Net Memb Goal	Actual New Memb	Actual Dropped Memb	Gain/ Loss of Memb	Gain/ Loss of Memb			
Jul/Aug/Sep	30	132	-62	70	-5			
Oct/Nov/Dec	60	62	-44	18	-4			
Jan/Feb/Mar	50	63	-55	8	10			
Totals	140	257	-161	96	1			





Gender Comparison 2010-2011

